Bharatiya Vidya Bhavan's

SPJIMR

AUTUMN PLACEMENT REPORT 2021-23

Post Graduate Diploma in Management (PGDM)

To,
The Chairperson
The Placement office
SP Jain Institute of Management and Research
Munshi Nagar
Andheri (W)

Re: Audit of Autumn Internship Placement Report of the Post Graduate Diploma in Management (PGDM) Programme, 2021-23

Dear Sir,

Gandhi and Lakhani Chartered Accountants has audited the placement report prepared by SP Jain Institute of Management and Research (SPJIMR), Mumbai, for the autumn internship placement of students in the PGDM batch of 2021-23. Gandhi and Lakhani Chartered Accountants has validated the information provided in the report with the relevant documentation, and offers the following comments on the report's conformance to the Indian Placement Reporting Standards (IPRS) Version 2.2:

In the context, Gandhi and Lakhani Chartered Accountants confirms the following:

1. For the purpose of the audit, we have obtained all necessary information and explanations. We believe the Placement Report compiles with the requirement of Indian Placement Reporting Standards (IPRS) Version 2.2.

2. The validation of information presented in the report is based on communication received by SPJIMR from the recruiting companies and students. Gandhi and Lakhani Chartered Accountants has not independently sourced any information or documentation.

3. Gandhi and Lakhani Chartered Accountants has verified the information with respect to job function, location and stipend presented in the report, based on communication received from the recruiters.

4. Data of 237 students was available for verification during the audit.

Thank You,

Best Regards,

Contents

Classification of the Entire Graduation Pool.....4

Key Highlights.....5

Sector-wise Highlights.....6

Specialisation-wise Highlights.....8

Location-wise Highlights.....9

Compliance Statement.....11

Classification of the Entire Placement Pool

Table 1: Classification of the Entire Graduate Pool

Categories	Number
1. Total batch strength	**237**
1a. Total students eligible for sitting in Autumn Placements	237
1b. Total students not eligible for sitting in Autumn Placements	-
2. Total students eligible for sitting in Autumn Placements	-
2a. Seeking internship through the institute	237
2b. Not seeking internship through the institute	-
2c. Students who opted out of Autumn Internship	-

BHAVAN'S S. P. JAIN INST. OF MGT. & R.C.H. ANDHERI MUMBAI 400 058

For SPJIMR, Mumbai

GANDHI & LAKHANI MUMBAI CHARTERED ACCOUNTANTS

For
Gandhi & Lakhani Chartered Accountants, Mumbai

Key Highlights

Batch Size (237 Students)

Highest stipend per month (Rs 2 Lakhs)

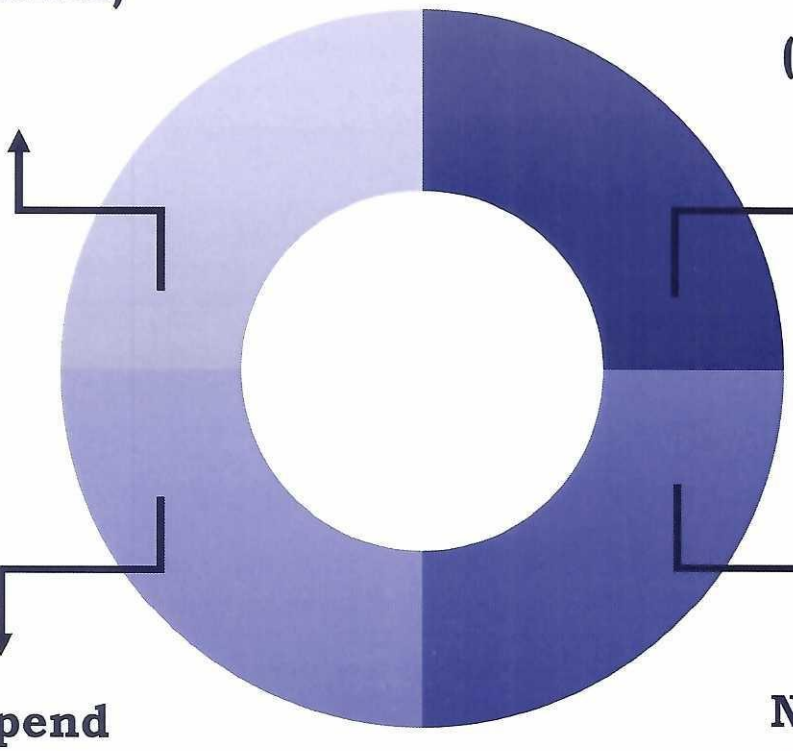

Mean stipend per month (Rs 1.48 Lakhs)

Number of recruiters (41)

BHAVAN'S S P JAIN INST OF MGT & RCH ANDHERI MUMBAI 400 058

For SPJIMR, Mumbai

GANDHI & LAKHANI CHARTERED ACCOUNTANTS MUMBAI

For
Gandhi & Lakhani Chartered Accountants, Mumbai

Sector-wise Highlights



FMCG
39%

Consulting
29%

Technology
16%

BFSI
11%

Others
5%

- **Highest offers received for FMCG (39%)**
- **Others include offers for General Management (5%)**

BHAVAN'S S. P. JAIN INST OF MGT & R.C.H. ANDHERI MUMBAI 400 058

For SPJIMR, Mumbai

GANDHI & LAKHANI CHARTERED ACCOUNTANTS MUMBAI

For
Gandhi & Lakhani Chartered Accountants, Mumbai

Sector-wise Highlights

The table below shows sector-wise break-up of the accepted offers.

Table 2: Classification of Placement Based on Sector

Sector	Number of Offers accepted
FMCG	93
Consulting	68
Technology	37
BFSI	26
General Management	13
Total	**237**

For SPJIMR, Mumbai

For
Gandhi & Lakhani Chartered Accountants, Mumbai

Specialisation-wise Highlights

Marketing Management

28%

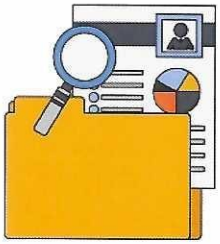

Information Management

27%

Operations & Supply Chain Management

25%

Finance Management

20%

Specialisation-Wise Highlights

The table below shows Specialisation-wise break-up of the accepted offers.

Table 3: Classification of placements Based on Specialisation

Specialization	Number of offers accepted
Marketing Management	67
Information Management	64
Operations and Supply Chain Management	58
Finance Management	48
Total	**237**

BHAVAN'S S.P. JAIN INST OF MGT & RCH ANDHERI MUMBAI 400 058

For SPJIMR, Mumbai

GANDHI & LAKHANI CHARTERED ACCOUNTANTS MUMBAI

For
Gandhi & Lakhani Chartered Accountants, Mumbai

Location-wise Highlights

Bengaluru	Hyderabad	Mumbai	New Delhi	Virtual	Location to be defined
(9%)	(1%)	(22%)	(1%)	(20%)	(47%)

- **Highest offers received for Mumbai (22%)**
- **20% Students working Virtual/Work From Home**
- **47% Students location details to be defined**

BHAVAN'S S P JAIN INST OF MGT & R CH ANDHERI MUMBAI 400 058

For SPJIMR, Mumbai

GANDHI & LAKHANI CHARTERED ACCOUNTANTS MUMBAI

For
Gandhi & Lakhani Chartered Accountants, Mumbai

Location-wise Highlights

The table below shows location-wise break-up of the accepted offers.

Table 4: Classification of placement Based on Location

Location	Number of offers accepted
Bengaluru	21
Hyderabad	3
Mumbai	51
New Delhi	3
Virtual/Work From Home	48
Location to be defined	111
Total	**237**

BHAVAN'S S P JAIN INST OF MGT & RCH ANDHERI MUMBAI 400 058

For SPJIMR, Mumbai

GANDHI & LAKHANI CHARTERED ACCOUNTANTS MUMBAI

For
Gandhi & Lakhani Chartered Accountants, Mumbai

Compliance statement

This placement report has been prepared as per the Indian Placement reporting standards, Version 2.2.

Date: 05-07-2024

Place: Mumbai

BHAVAN'S S P JAIN INST OF MGT & RCH ANDHERI MUMBAI 400 058

For SPJIMR, Mumbai

GANDHI & LAKHANI CHARTERED ACCOUNTANTS MUMBAI

For
Gandhi & Lakhani Chartered Accountants, Mumbai